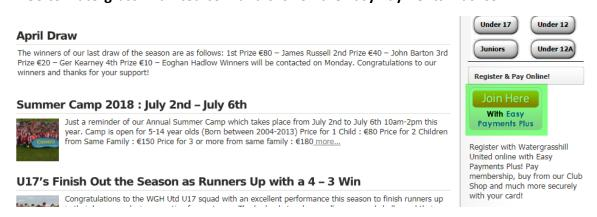


<u>Instructions to Register for Watergrasshill United Summer Camp 2018</u>

1. Go to watergrasshillunited.com and click on the Easy Payments Plus icon

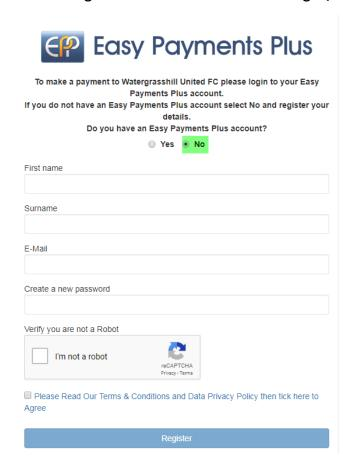


2. Click on 'Add to Bill' next to the appropriate Summer Camp Fee

Use the Add to Bill Button to Select an Item for Payment

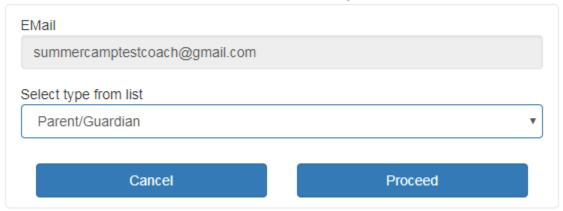
tem	Description	Cost€	
Summer Camp 2018 Coaches Fee	Summer Camps registration fee. To Be paid in full.	40.00	Add to Bill
Summer Camp 2018 Standard Fee	Summer Camps registration fee. To Be paid in full.	80.00	Add to Bill

3. Select 'No' when asked if you have an account with EPP if registering online for the first time. Select 'Yes' if you do and log in as normal. Enter details to login / create account



4. Select your user type from the dropdown list – you are a parent/guardian. Click Proceed.

Select from list below to proceed



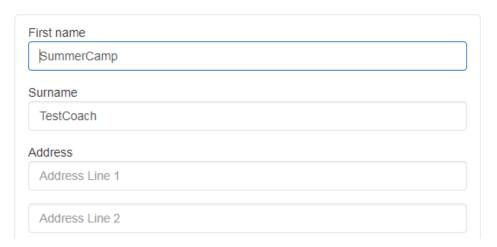
5. Select Ireland as Country of Residence

Registration details for the person making the payment to Watergrasshill United FC

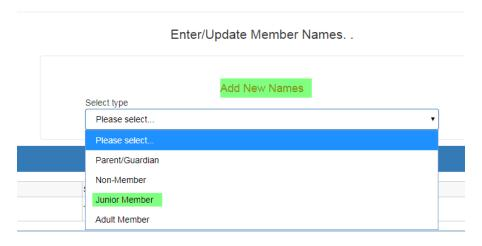


6. Enter your name, address, phone number, email and answer the visible questions to proceed. Click register once complete.

Registration details for the person making the payment to Watergrasshill United FC



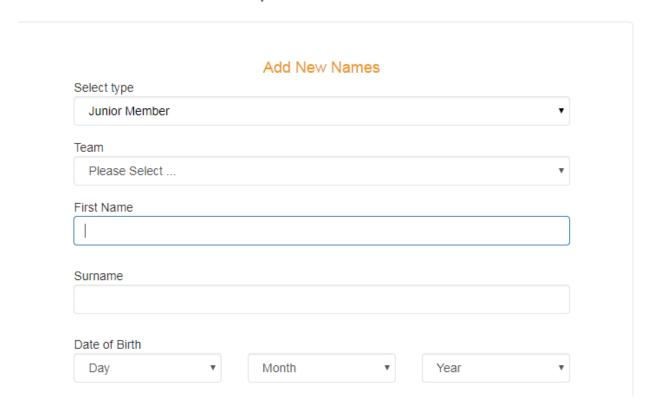
7. Now you need to enter the details of your son/daughter who will be attending via adding a Junior Member



8. Enter your son/daughter's details as requested and answer the questions to proceed.

When selecting team, please select the team that your child will play for next season
(2018/2019). Use the 'Born Year' to select this

Enter/Update Member Names.



9. You will then see your son/daughter's details added to your account. If you have another child to input on the system, please click "Add New Names" in top left corner and repeat step 7 and 8. If not, proceed to payment stage by clicking 'Proceed to Item List"

343434 34343 added

Enter/Update Member Names.



Summer Camp 2018 Coaches Fee

Select the name of the person in relation to				
Name				
SummerCamp TestCoach	Select			
343434 34343	Select			

If not listed use the Add New Name button

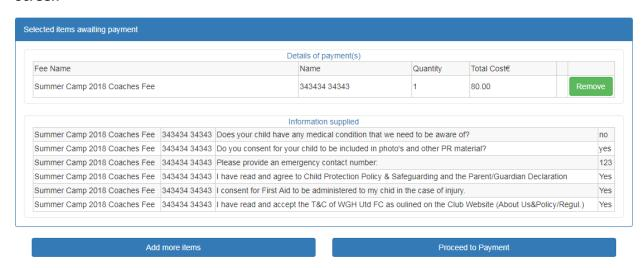
Cancel	Add Name
--------	----------

11. Complete the last set of data inputs specific to the Summer Camp

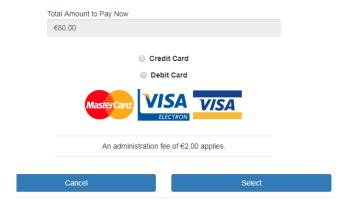
Please complete the following questions to proceed:

Does your child have any aware of?	medical condition that we need to be
Do you consent for your cl other PR material?	hild to be included in photo's and

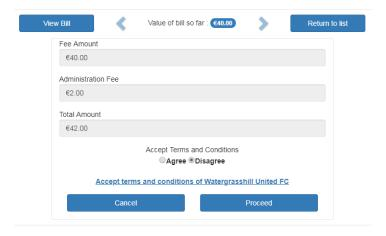
12. Review Information provided & Click Proceed to payment on the Information Summary Screen



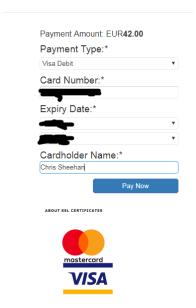
14. Select your card type



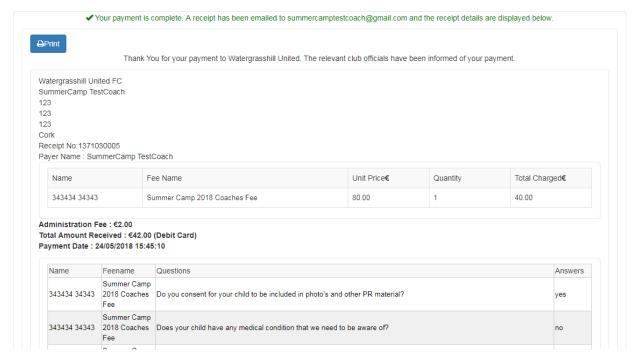
15. Your bill should be available to view



16. Enter your card details



17. You will get a confirmation of payment page detailing the transaction etc. You will also be emailed a receipt to the email address you have provided.



All personal details entered for you as a parent/guardian and your child will be saved on the system. Next time you simply log in with your username and password and click whatever you want to pay for!